





# JUNIOR REFEREES TRAINING SHEET

Game Clock Signals

# Game clock signals

STOP THE CLOCK



Open palm

STOP THE CLOCK FOR FOUL



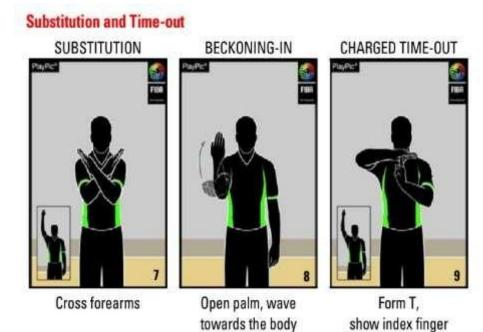
One clenched fist

START THE CLOCK



Chop with hand

## Substitution and Time-out Signals



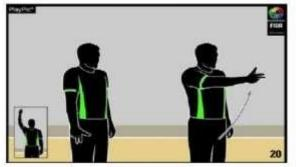
### **Violation Signals**

### Violations



**3 SECONDS** 

5 SECONDS



Arm extended, show 3 fingers

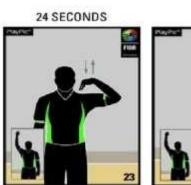


Show 5 fingers



Show 8 fingers

BALL RETURNED TO BACKCOURT 21



Fingers touch shoulder

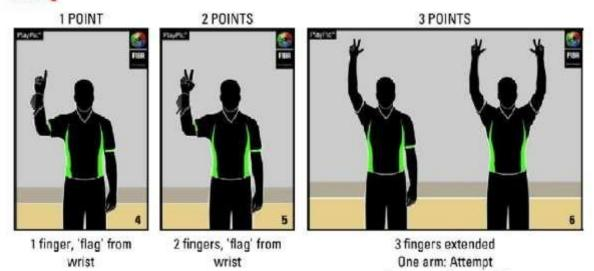
Wave arm front of body

Point to the foot



### **Scoring Signals**

### Scoring



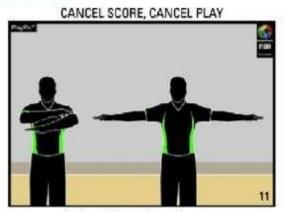
Both arms: Successful

### Free Throw Administration



### **Informative Signals**

### Informative



Scissor-like action with arms, once across chest

# VISIBLE COUNT

Counting while moving the palm

COMMUNICATION



Thumb up

### SHOT CLOCK RESET

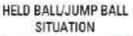


Rotate hand, extend index finger DIRECTION OF PLAY AND/OR OUT-OF-BOUNDS



15

Point in direction of play, arm parallel to sidelines





Thumbs up, then point in direction of play using the alternating possession arrow

### **Foul Signals**



Strike wrist

HIT TO THE HEAD

CHARGING WITH THE BALL



**Clenched** fist strike open palm

FOUL BY TEAM IN CONTROL OF THE BALL

45

forearm BLOCKING (DEFENSE), ILLEGAL SCREEN (OFFENSE)

towards the other

ILLEGAL CONTACT

TO THE HAND



Both hands on hips



Swing elbow backwards

43

EXCESSIVE SWINGING

OF ELBOW

HANDCHECKING



Grab palm and forward



motion



Imitate the contact

to the head



44



**TECHNICAL FOUL** 



Form T, showing palms

UNSPORTSMANLIKE FOUL



Grasp wrist upward

HOLDING



Grasp wrist downward



Point clenched fist

towards basket of

offending team

PUSHING OR CHARGING WITHOUT

THE BALL

Imitate push

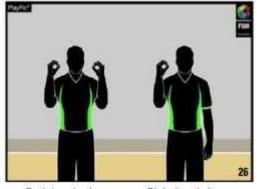
38



### Number of Players Signals

### Number of Players

No. 00 and 0



Both hands show number 0 Right hand shows number 0

No. 1 - 5

No. 6 - 10



Right hand shows number 1 to 5

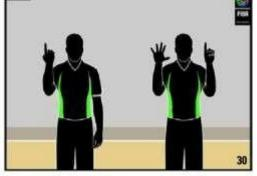


Right hand shows number 5, left hand shows number 1 to 5

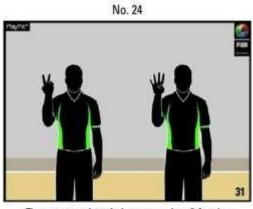


Right hand shows clenched fist, left hand shows number 1 to 5

No. 16



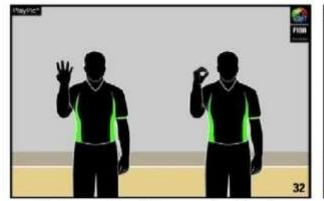
First reverse hand shows number 1 for the decade digit - then open hands show number 6 for the units digit



First reverse hand shows number 2 for the decade digit - then open hand shows number 4 for the units digit

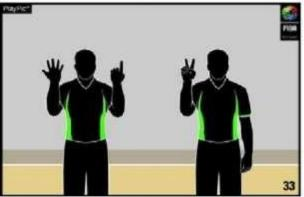


No. 62



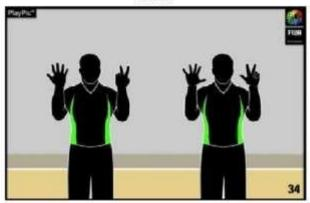
First reverse hand shows number 4 for the decade digit - then open hand shows 0 for the units digit

No. 78

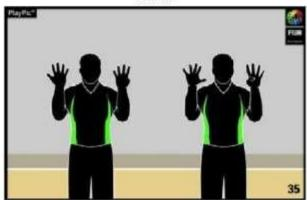


First reverse hands show number 6 for the decade digit - then open hand shows 2 for the units digit





First reverse hands show number 7 for the decade digit - then open hands show number 8 for the units digit



First reverse hands show number 9 for the decade digit - then open hands show number 9 for the units digit

Reproduced from BNSW material